





Back to School A(TIVITES BUNDLE

NUTSHELL Back to

Name: _____ D

Directions: How was your summer? Describe your overall summer using one or two sentences. Then draw a picture to match your summary.



What is your full name? —

a tulk at do you want to be called? _

How old are you? -

When is your birthday?

What is your favorite subject in school.


So to have any hobbies or special interests?

and by doing during your free time?

Dayou have any siblings? If so, how many? ____

who do you live with? ____

TV chow?




30 NO-PREP PRINTABLES

EASY, NO STRESS

LESSON PLAN EXTRAS
INCLUDED (**)

Why You'll Like These Activities

- ✓ Fun for students
- ✓ Easy to use
- ✓ Helps build relationships & set the tone during back to school



Extras that help you SAVE IIME!

Teaching tips on how to maximize these activities during the first weeks of school.

- search to transform into "math letters" like the title word
- think they will need for this school yes > Back to School All the Feels Word Search Color the clipart. Have students write write the school supply list from the u
- ➤ ELA Vocabulary Voyage Word Search
- > On the back of the paper or on a blan > . have students write how they feel abo prompt: "What's your favorite thing al
- Romping in Recess Phrase Unscramble
 - > Encourage students to color the clipar > have them write a paragraph describi to do at recess.

LESSON PLAN NOTES vorite food. FOR EARLY FINISHERS

- > On the back of the paper or on a blank writing template, have students write how they feel about the new school
- > Challenge students to look around the class similar items. Then count how many they "sp classroom and write the numbers on the back
- I Spy School Emotions Item Search—Part 1
- > Have students draw their own emoji stick figu of the paper, but with a twist! Prompt: "Studer to draw the emoji stick figure that represents today. Then write a short paragraph describing
- ➤ I Spy School Emotions Item Search—Part 2 > Encourage students to color the clipart.

LESSON PLAN NOTES FOR EARLY FINISHERS

- ➤ Back to School Word Search
 - > Encourage students to color in the hollow letters. Then on the back, have them write all the things that come to mind when they hear "back to school."
- > Food Rules Crossword Puzzle
 - > Encourage students to color in all the clipart and shapes. Once they answer the question about their favorite food, have them talk to their neighbor to find out about his or her

y Jitters Phrase Unscramble

GROUP WORK: Divide students into small groups, give a LESSON PLAN NOTES e to each group for them to solve

- > Encourage students to color the clipart. Then, on the back or on a separate sheet of paper, have then write a list of other "school rules" that aren't on the puzzle.
- Have An A-Maze-ing Year--Maze Puzzle
- > The Mad Maze Dash to School-Maze Puzzle
- > For all three mazes, encourage students to color the clipart. Then > On a Maze Journey-Maze Puzzle
- choose one of the following early finisher activities:
- Maze art: Get creativel Use markers, crayons, or colored pencils to turn your maze into a colorful and unique piece of art. Add extra designs, patterns
- 3. Write a story: Imagine that the maze is a pathway leading to an exciting centure. Write a short story or draw a comic strip to tell the tale of a
- early finishers write a list of for the first day.

one back together as a whole

s students typically do on the first

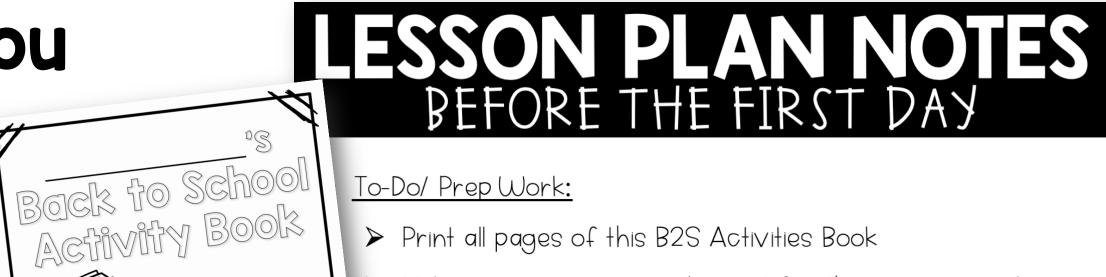
EVEN MORE to help you

SAVE TIME!

✓ Lesson Plan Tips & Checklist


Activity Book Covers

✓ Answers Keys



To-Do/ Prep Work:

- > Print all pages of this B2S Activities Book
- > Make _____ copies (except for the cover pages)
- Make _____ female cover pages & _____ male covers
- Make _____ copies of gender-neutral cover pages
- Copy the "welcome back student questionnaire" pages front and back.



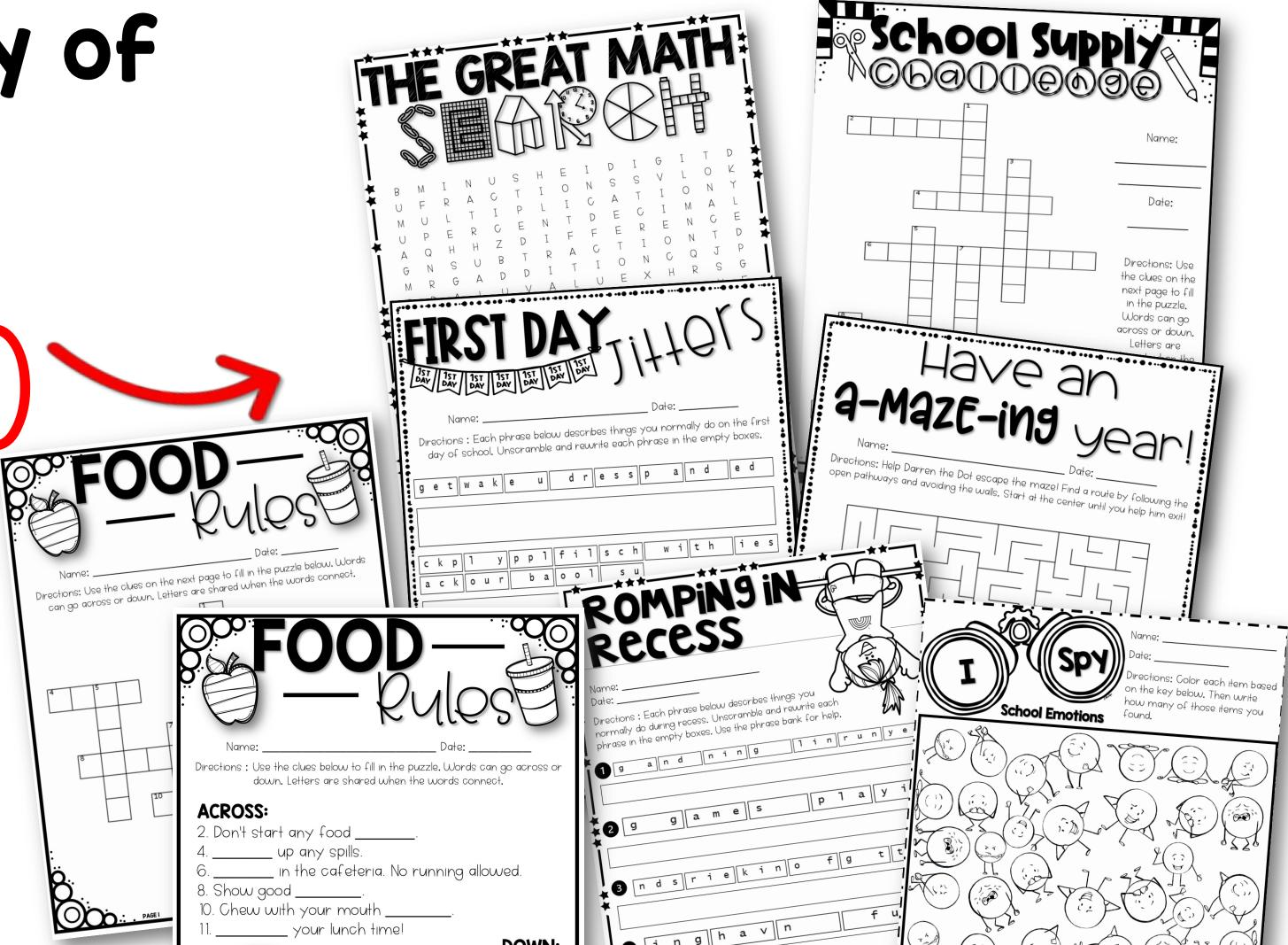


USE THESE FOR...

- ✓ Morning Work
- ✓ Transition Activity
- ✓ Open House Night
- ✓ Community Building
- ✓ Independent or Partner Work
- ✓ Get to Know Me Activities
- ✓ First Week of School


 Stations...AND MORE!!











COOCIE SIDES VERSION INCLUDEDI

THESE ACTIVITIES (AN ALSO HELP YOU ESTABLISH IMPORTANT PROCEDURES!