

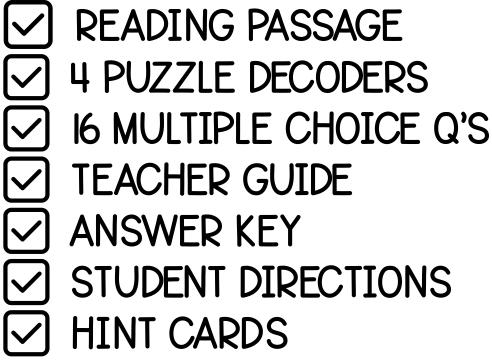
INDUSTRIAL REVOLUTION


ESCAPE ROOM



WHAT'S INCLUDED?









HOW TO DECODE


Find the SHAPE that relates to your answer and determine the letter it represents, Example: L. would be the letter L and \square would be the letter D. Next, use the chart to determine what NUMBER the letter represents. D=9 and L=2.

This one can be tricky! First answer the FOUR questions for that level. Then, using the "math" problems, determine what each correct letter holds as a value (number). Be sure to enter the answers in the SAME ORDER as you answer the questions. Ex:

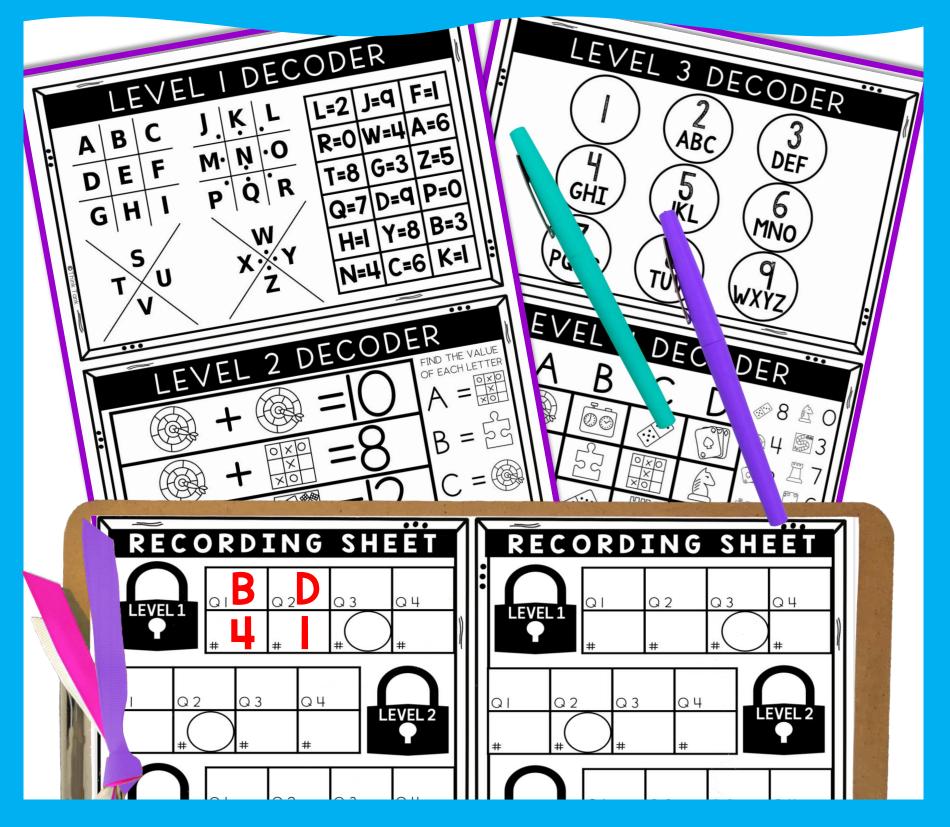
LEVEL 2 DECODER	
⊕ + ⊕ = ○	A = III
8 = # + @	B = 🚉
₩ ± 8 –1	1c = @



16 QUESTLONS



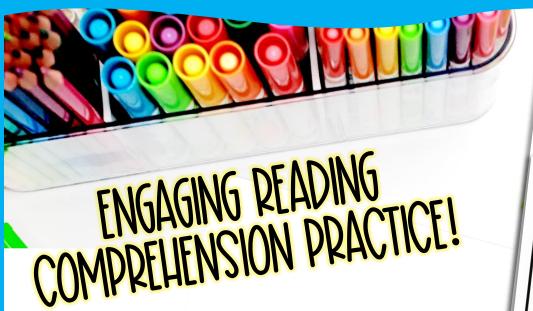
PUZZLE TYPES




PRINT, CUT, PLAY



HOW IT WORKS



- Students work individually (or in pairs) and visit 16 question cards.
- Students will answer the questions found directly in the passage on their recording sheet.
- Students will use that specific "decoder" to reveal a 4-digit code for each level.



BENEFITS





- UNIT REVIEW
- EARLY FINISHERS
- STATIONS
- SUB PLANS
- PARTNER WORK
- ENRICHMENT



- PRINT, CUT & PLAY
- CROSS-CURRICULAR
- HIGHLY ENGAGING

