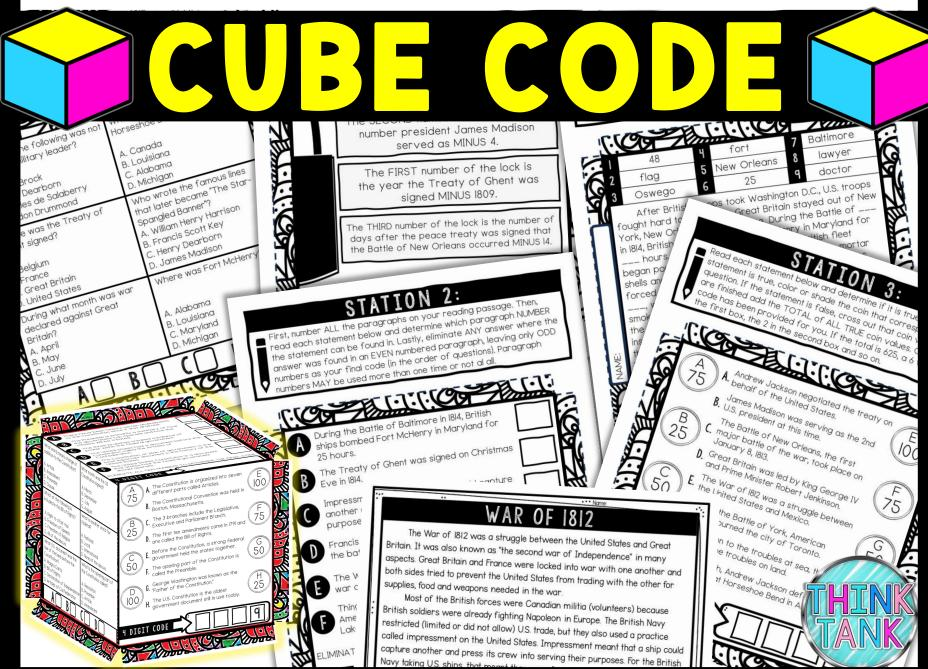
### WAR OF 1812



### STATION I:

Use your reading passage or deductive reasoning skills to determine the missing words in the paragraph below. Each missing word has a corresponding NUMBER. The 4-digit code will be the NUMBER of each missing word in the same order in which they appear in the paragraph.

### STATION 2:

First, number ALL the paragraphs on your reading passage. Then, read each statement below and determine which paragraph NUMBER the statement can be found in. Lastly, eliminate ANY answer where the answer was found in an ODD numbered paragraph, leaving only EVEN numbers as your final code (in the order of questions). Paragraph numbers MAY be used more than one time or not all.

### STATION 3:

Read each statement below and determine if it is true or false. If the statement is true, color or shade the coin that corresponds with that question. If the statement is false, cross out that coin value. When you are finished add the TOTAL of ALL TRUE coin values. One digit of the code has been provided for you. If the total is 625, a 6 would go in the first box, the 2 in the second box and so on.

### STATION 4:

Use your reading passage to determine the combination to the 4-digit lock. You're going to have to use your critical thinking skills and do a tiny bit of math. Pay attention because the "clues" below are NOT in order.

### STATION 5:

Answer each multiple choice question below. Then, count the number of times you used each letter answer (ABCD) to reveal your 4 digit code. Answer options may be used more than once or not at all. If a letter option is not used, simply put a zero in the box.

### STATION 6:

Reread the passage and write the main idea in your own words. Then, add TWO supporting details that back up your main idea or topic sentence.

# STATION 1 PED

### WHAT'S INCLUDED?

✓ READING PASSAGE

✓ 6 STATIONS

TEACHER GUIDE

STATION CARDS

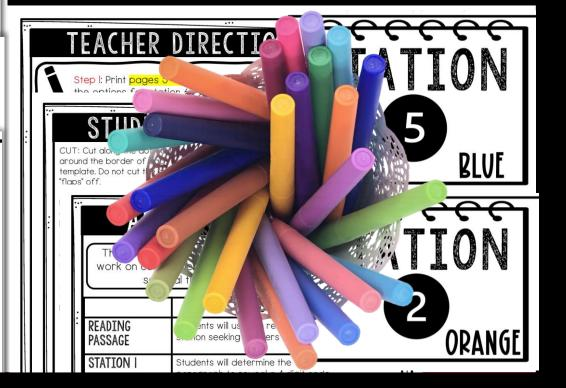
ANSWER KEY

STUDENT DIRECTIONS

TEXT MARKING OPTION

ALTERNATE STATION

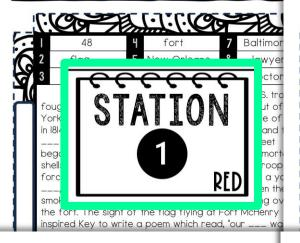
ASSEMBLY TIPS



### 6 STATIONS

### STATION I:

Use your reading passage or deductive reasoning determine the missing words in the paragraph belomissing word has a corresponding NUMBER. The 4-c will be the NUMBER of each missing word in the sam in which they appear in the paragraph.



### STATION 6:

Reread the passage and write the main idea in you words. Then, add TWO supporting details that be main idea or topic sentence.



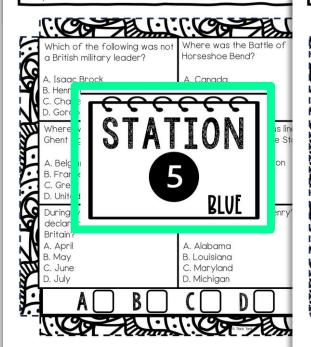
### STATION 4:

Use your reading passage to determine the combination to the 4-digit lock. You're going to have to use your critical thinking skills and do a tiny bit of math. Pay attention because the "clues" below are NOT in order.



### STATION 5:

Answer each multiple choice question below. Then, or number of times you used each letter answer (ABCD reveal your 4 digit code. Answer options may be use than once or not at all. If a letter option is not used, a put a zero in the box.



### STATION 3:

Read each statement below and determine if it is true of stateme roundplack here so me paper states up like a telli question

are finis

code ho

the first

50

100



- The Battle of New eans, the tank of the street of the stre
  - D. Great Bri was le King G€ e IV and Prime ster R t Jenkir
  - E. the United S s and kico.
  - F. During the Bay of You Americ forces burned city oron
  - G. In addition to the public t secrete were some trout on the secrete secrete
  - H. In the south, Andi Jack de ed the Creek at Hors e B in A amo

4 DIGIT CODE

### STATION 2:

First, number ALL the paragraphs on your reading passage. Then, read each statement below and determine which paragraph NUMBER the statement can be found in Lastly, eliminate ANY answer where the answer was numbers as



Improved and press if ew into serving their purees.

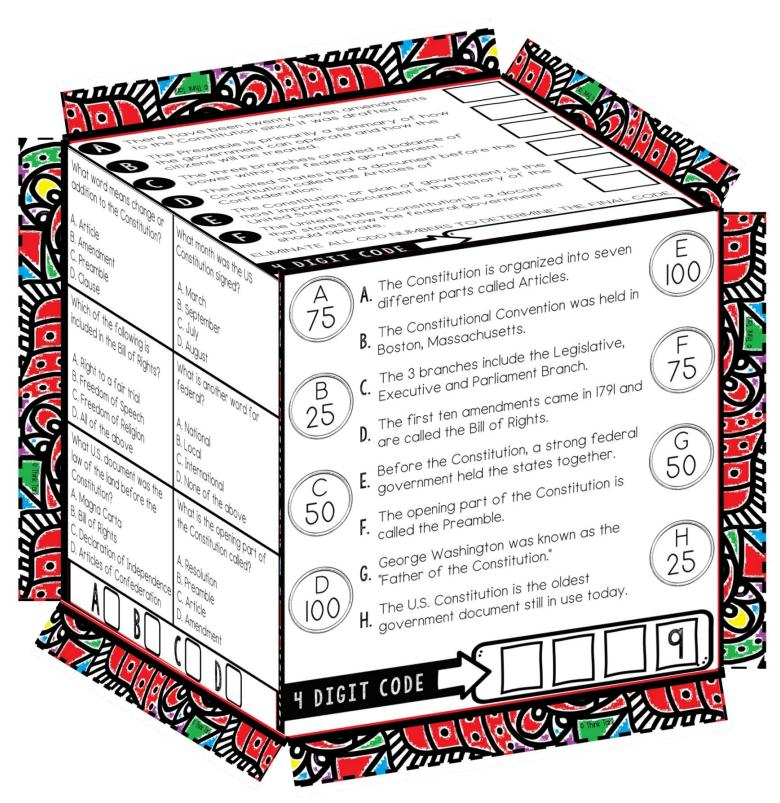
Finals Scott Karayoung lawyer, watched sattle from hearby ship.

e War was also known as "the second ar of It endence."

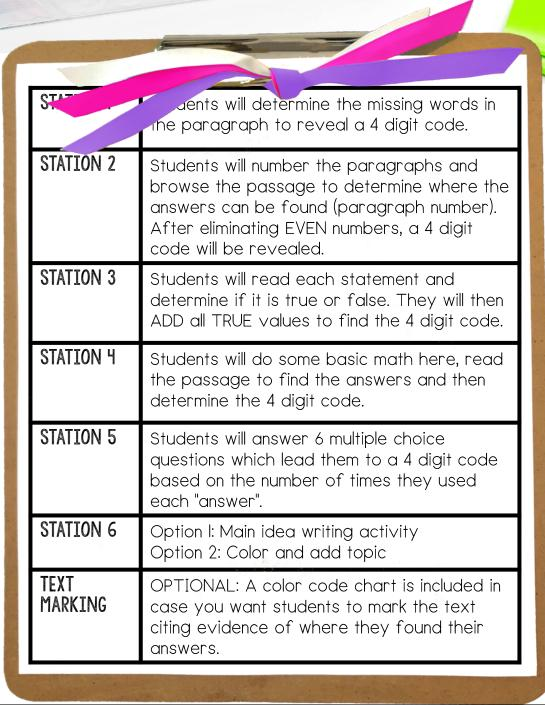
Thing gan to turn around for the U.S. when American sclaimed victory at the Battle of Lower le.

ALL EVEN NUMBERS TO DETERMINE THE FINAL CODE.

GIT CODE

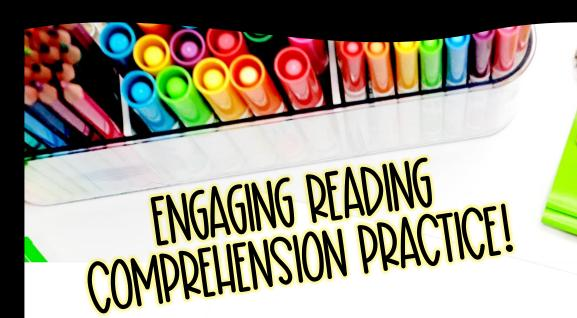


### STATIONS



STUDENTS WILL
USE THE SAME
READING
PASSAGE AT
EACH STATION
SEEKING
ANSWERS AND
TEXT EVIDENCE.

### HOW IT WORKS



- Students work individually (or in pairs) and visit 6 stations, grabbing one side of their cube at each station.
- Students will answer the questions (found directly in the passage) on their cube sheet before assembly. Students will revisit their reading passage at EACH station!
- Students will reveal 4-digit codes to move on to the next station. When they finish all stations, they can color and assemble their cube.

### Read each statement below and determ statement is true, color or shade the coin question. If the statement is false, cross are finished add the TOTAL of ALL TRUE code has been provided for you. If the t the first box, the 2 in the second box and Andrew Jackson negotiated behalf of the United States. James Madison was serving d B. U.S. president at this time. The Battle of New Orleans, the C. major battle of the war, took January 8, 1813. D. Great Britain was led by King G and Prime Minister Robert Jenkin The War of 1812 was a struggle the United States and Mexico. F. During the Battle of York, Americ forces burned the city of Toront In addition to the troubles at sea were some troubles on land. In the south, Andrew Jackson def the Creek at Horseshoe Bend in A 19 Johnson

### COMBINATION



### Each Cube Code is a winning combination of:

- stations and movement
- close reading
- comprehension skills
- coloring and stress relief
- secret codes
- cut and paste
- citing evidence
- critical thinking

Everything a teacher dreams of wrapped up into one FUN and engaging activity!

## BENEFITS







EARLY FINISHERS

STATIONS

SUB PLANS

PARTNER WORK

ENRICHMENT







