
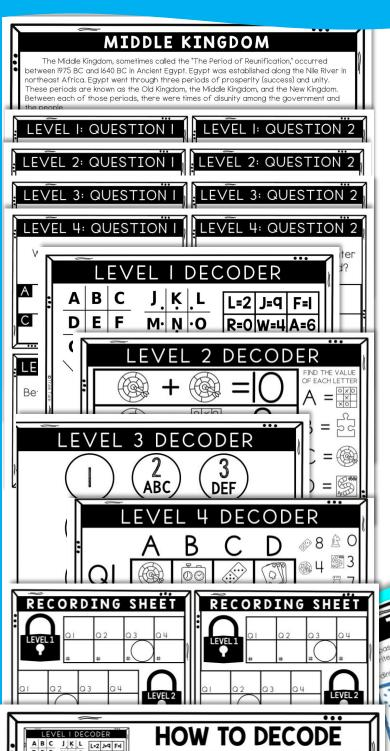
MIDDLE KINGDOM

ESCAPE ROOM



WHAT'S HIGHDED?



Find the SHAPE that relates to your answer and determine the

+

letter it represents, Example: L would be the letter L and J would be the letter D. Next, use the chart to determine what

NUMBER the letter represents. D=9 and L=2.

DEF M.N.O

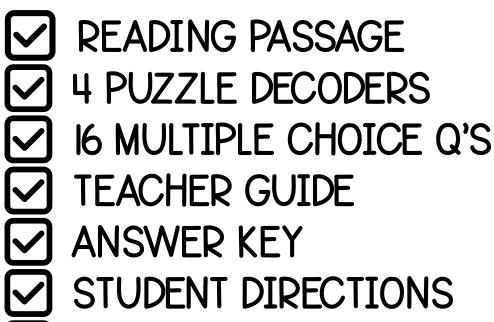
R=0 W=4 A=6

Q=7 D=9 P=0

that level. Then, using the "math" problems, determine what each correct letter holds as a value (number). Be sure to enter the

answers in the SAME ORDER as you answer the questions. Ex:


P Q R T=8 G=3 Z=5



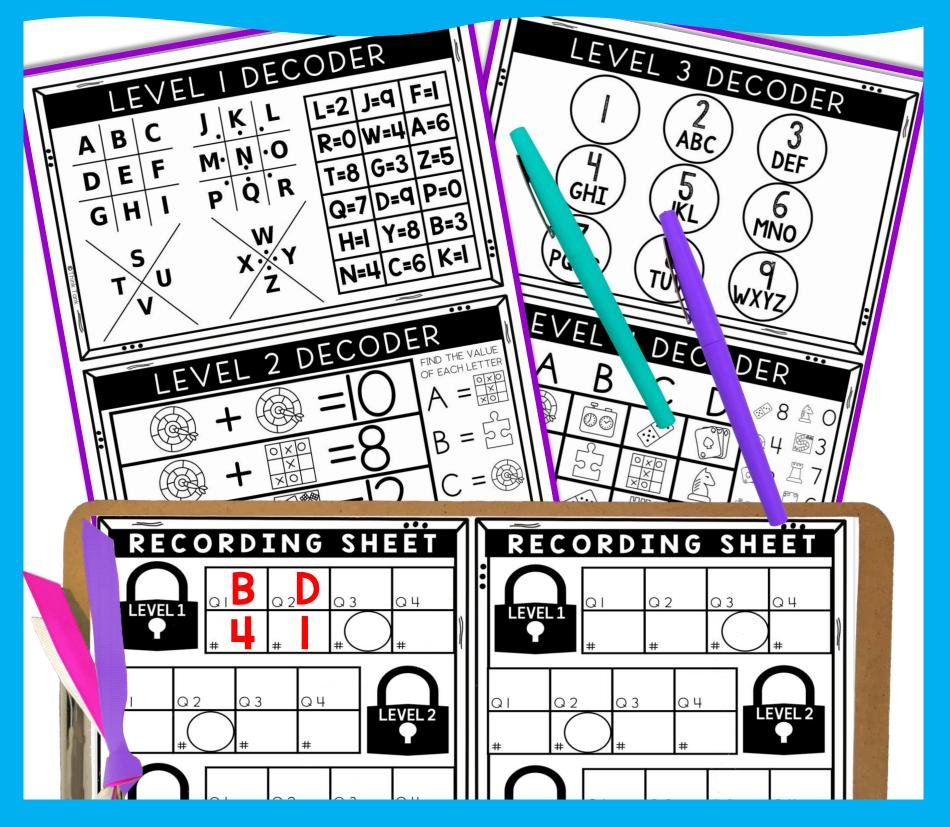
HINT CARDS



[6 QUESTLONS



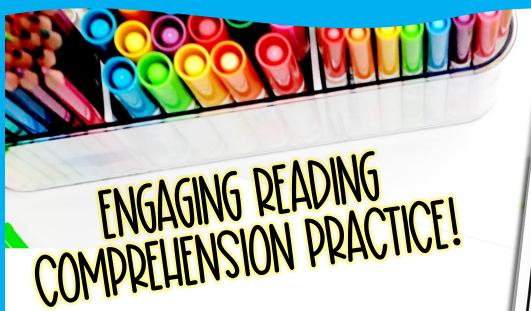
PUZZLE TYPES




PRINT, CUT, PLAY



HOW IT WORKS



- Students work individually (or in pairs) and visit 16 question cards.
- Students will answer the questions found directly in the passage on their recording sheet.
- Students will use that specific "decoder" to reveal a 4-digit code for each level.



BENEFITS







EARLY FINISHERS

STATIONS

SUB PLANS

PARTNER WORK

ENRICHMENT



PRINT, CUT & PLAY

CROSS-CURRICULAR

HIGHLY ENGAGING

