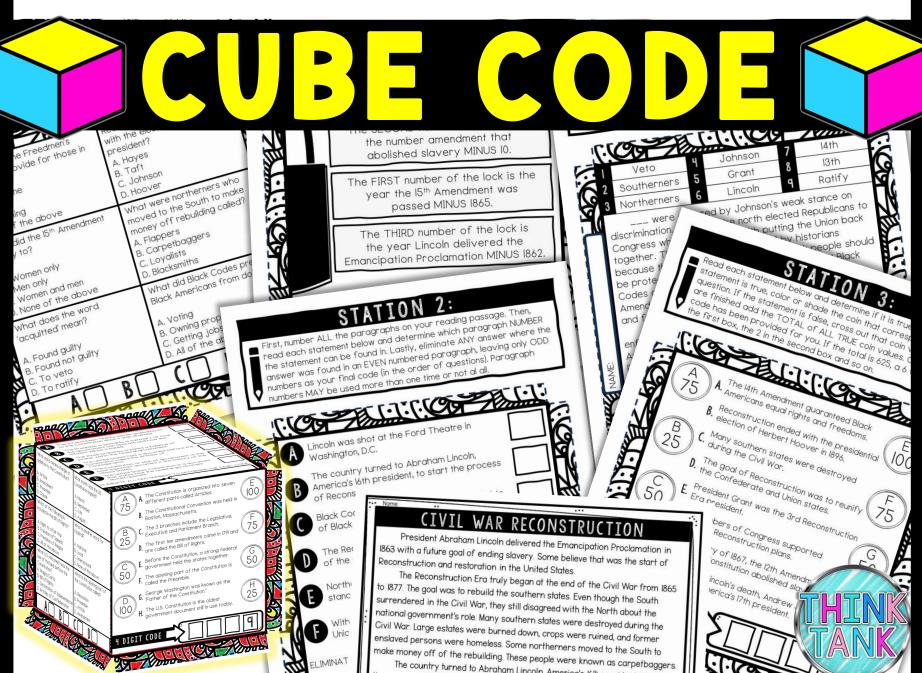
CIVIL WAR RECONSTRUCTION



The country turned to Abraham Lincoln, America's 16th

STATION I:

Use your reading passage or deductive reasoning skills to determine the missing words in the paragraph below. Each missing word has a corresponding NUMBER. The 4-digit code will be the NUMBER of each missing word in the same order in which they appear in the paragraph.

STATION 2:

First, number ALL the paragraphs on your reading passage. Then, read each statement below and determine which paragraph NUMBER the statement can be found in. Lastly, eliminate ANY answer where the answer was found in an ODD numbered paragraph, leaving only EVEN numbers as your final code (in the order of questions). Paragraph numbers MAY be used more than one time or not al all.

STATION 3:

Read each statement below and determine if it is true or false. If the statement is true, color or shade the coin that corresponds with that question. If the statement is false, cross out that coin value. When you are finished add the TOTAL of ALL TRUE coin values. One digit of the code has been provided for you. If the total is 625, a 6 would go in the first box, the 2 in the second box and so on.

STATION 4:

Use your reading passage to determine the combination to the 4-digit lock. You're going to have to use your critical thinking skills and do a tiny bit of math. Pay attention because the "clues" below are NOT in order.

STATION 5:

Answer each multiple choice question below. Then, count the number of times you used each letter answer (ABCD) to reveal your 4 digit code. Answer options may be used more than once or not at all. If a letter option is not used, simply put a zero in the box.


STATION 6:

Reread the passage and write the main idea in your own words. Then, add TWO supporting details that back up your main idea or topic sentence.

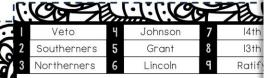
STATION DED

WHAT'S INCLUDED?

✓ READING PASSAGE
✓ 6 STATIONS
✓ TEACHER GUIDE
✓ STATION CARDS
✓ ANSWER KEY
✓ STUDENT DIRECTIONS
✓ TEXT MARKING OPTION
✓ ALTERNATE STATION
✓ ASSEMBLY TIPS



Use your reading passage or deductive reasoning determine the missing words in the paragraph belo missing word has a corresponding NUMBER. The 4-d will be the NUMBER of each missing word in the sam in which they appear in the paragraph.

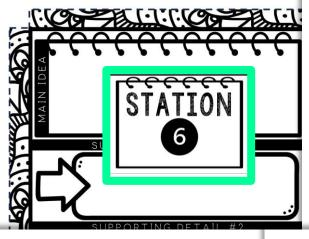


were anaered by Johnson's weak stance o discrimina Republican Congress the Union bo together istorians k people st because be prote opped Blac Codes a The l4th Amendme equal right

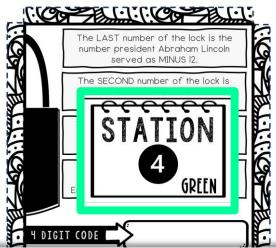
enforce the laws protecting freedmen or ex-slaves Anger peaked when President

and free

Reread the passage and write the main idea in your own words. Then, add TWO supporting details that back up main idea or topic sentence.



Use your reading passage to determine the combination to the 4-digit lock. You're going to have to use your critical thinking skills and do a tiny bit of math. Pay attention because the "clues" below are NOT in order.



Answer each multiple choice question below. Then, co number of times you used each letter answer (ABCD reveal your 4 digit code. Answer options may be use than once or not at all. If a letter option is not used, put a zero in the box.

Reconstruction ended in 18 What did the Freedmen's with the election of which Bureau provide for those in 0 need? president? A. Medicine A. Hayes Ø B. Food B. Taft C. Clothin D. All of th Who did to mo apply to? g calle A. Womer B. Men on C. Womer D. None o BLUE es pr What do 'acquitted A. Found guilty A. Voting B. Found not guilty B. Owning property C. To veto C. Getting jobs D. To ratify D. All of the above

Read each statement below and determine if it is true or statement is true, color or shade the coin that correspond auestion. If are finished code has b



50

75

the first bo

- Many southern sta were des ved C. during the
- eunify The gog tion was econs D. the Confe ate and ion stat
- President C 3rd Red tructio was E. Era preside
- All members pngre uppoi Lincoln's Reco
- In January of mer G. the U.S. Constitu d sle
- H. Following Lincoln' ew.

100 became America DIGIT CODE

First, number ALL the paragraphs on your reading passage. Then, read each statement below and determine which paragraph NUMBER the statement can be found in. Lastly, eliminate ANY answer where the answer was found in an EVEN numbered paragraph, leaving only ODD numbers as Paragraph



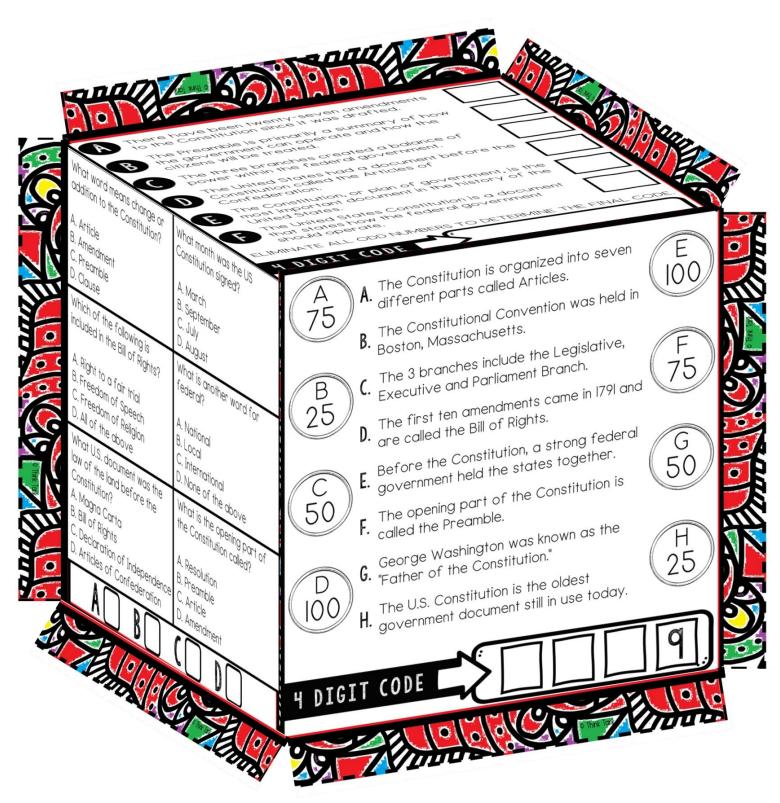
des were la limited the rights Americans

econstruc ra truly began at the end e Civil W m 1865 to 1877.

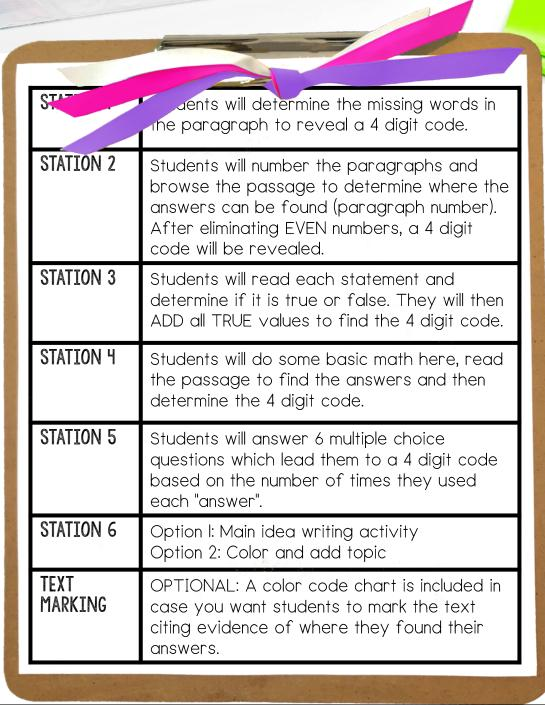
re angered by Johnson's weak rimination.

n's plan, any state that rejoined the uld be required to make slavery illegal.

ALL EVEN NUMBERS TO DETERMINE THE FINAL CODE GIT CODE

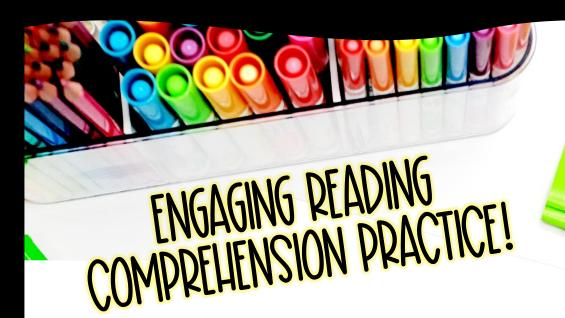


STATIONS

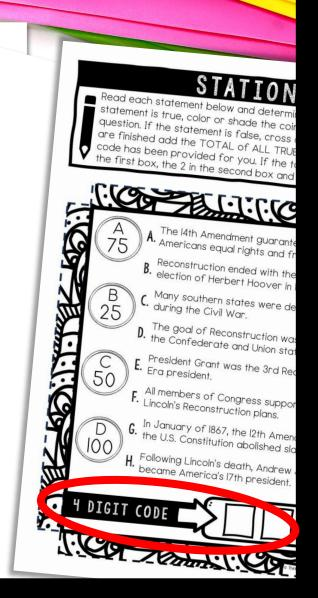


STUDENTS WILL
USE THE SAME
READING
PASSAGE AT
EACH STATION
SEEKING
ANSWERS AND
TEXT EVIDENCE.

HOW IT WORKS



- Students work individually (or in pairs) and visit 6 stations, grabbing one side of their cube at each station.
- Students will answer the questions (found directly in the passage) on their cube sheet before assembly. Students will revisit their reading passage at EACH station!
- Students will reveal 4-digit codes to move on to the next station. When they finish all stations, they can color and assemble their cube.



COMBINATION



Each Cube Code is a winning combination of:

- stations and movement
- close reading
- comprehension skills
- coloring and stress relief
- secret codes
- cut and paste
- citing evidence
- critical thinking

Everything a teacher dreams of wrapped up into one FUN and engaging activity!

BENEFITS







EARLY FINISHERS

STATIONS

SUB PLANS

PARTNER WORK

ENRICHMENT







