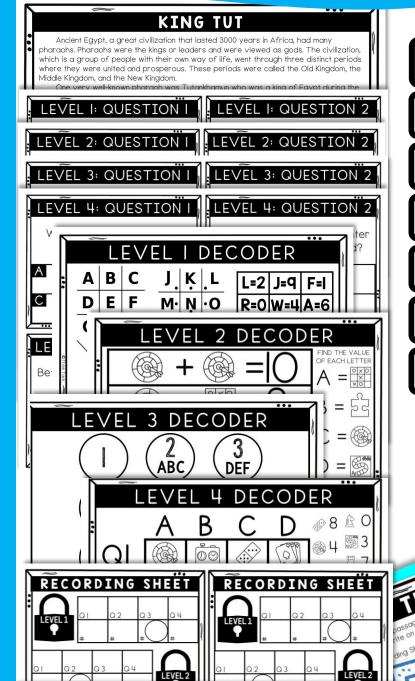


WHAT'S INCLUDED?



TO DECODE

(62)

+

LEVEL 2 DECODER

+ @ = O

8

Find the SHAPE that relates to your answer and determine the

letter it represents. Example: L would be the letter L and I

would be the letter D. Next, use the chart to determine what

NUMBER the letter represents. D=9 and L=2.

READING PASSAGE 4 PUZZLE DECODERS 16 MULTIPLE CHOICE Q'S TEACHER GUIDE ANSWER KEY STUDENT DIRECTIONS HINT CARDS



This one can be trickyl First answer the FOUR auestions for that level. Then, using the "math" problems, determine what each correct letter holds as a value (number). Be sure to enter the answers in the SAME ORDER as you answer the questions. Ex:

HOW

LEVEL I DECODER

ABC J.K.L L=2 J=9 F=1

X Y

R=0 W=4 A=6

Q=7 D=9 P=0


Hel Y=8 B=3

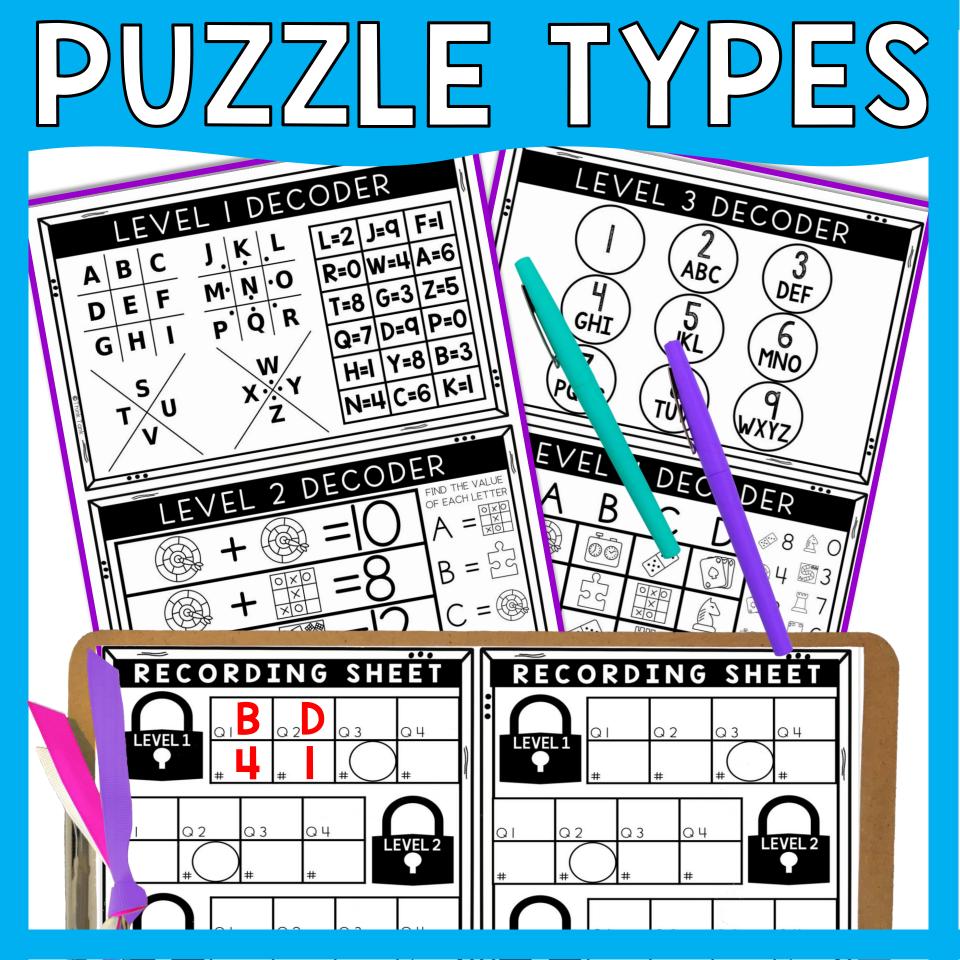
P Q R T=8 G=3 Z=5

DEF M.N.O

GHI

16 QUESTIONS







ENGAGING READING COMPREHENSION PRACTICE!



Students work individually (or in pairs) and visit 16 question cards.



Students will answer the questions found directly in the passage on their recording sheet.



Students will use that specific "decoder" to reveal a 4-digit code for each level.

