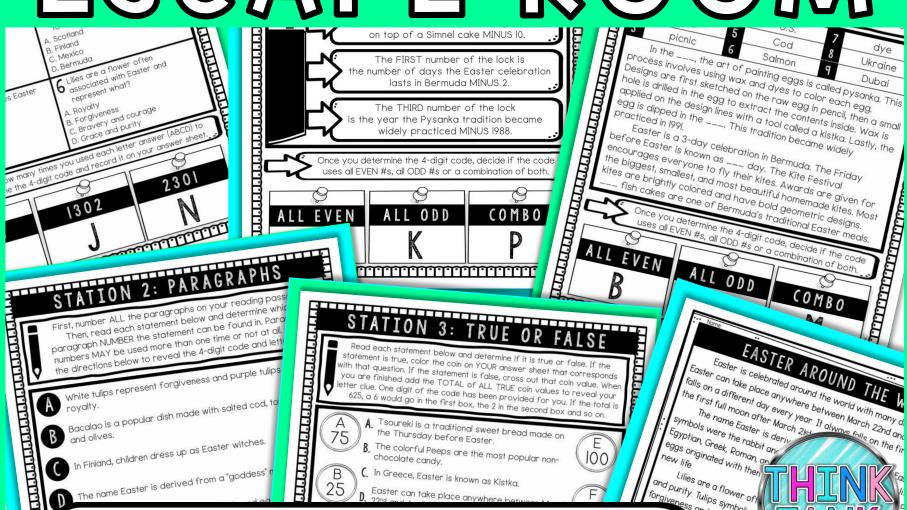
EASTE DITIONS



paragraph NUMBER the statement can be found in Para numbers MAY be used more than one time or not at all. the directions below to reveal the 4-digit code and lett

- White tulips represent forgiveness and purple tulip
- Bacalao is a popular dish made with salted cod, to B
 - and olives. In Finland, children dress up as Easter witches.
 - The name Easter is derived from a "goddess"

Read each statement below and determine if it is true or false. If the statement is true, color the coin on YOUR answer sheet that corresponds with that question. If the statement is false, cross out that coin value. When you are finished add the TOTAL of ALL TRUE coin values to reveal your letter clue. One digit of the code has been provided for you. If the total is 625, a 6 would go in the first box, the 2 in the second box and so on.

- Tsoureki is a traditional sweet bread made on the Thursday before Easter. 75
 - The colorful Peeps are the most popular non-
 - (. In Greece, Easter is known as Kistka. Easter can take place anywhere

25

Easter is celebrated around the world with many di Easter can take place anywhere between March 22nd and falls on a different day every year It always the first full moon after March 2kg The name Easter is deri symbols were the rabbit any

Egyptian, Greek, Roman, and eggs originated with then

Lilies are a flower of and purity. Tulips symbolize ss and purple tulips

100

F



Use your reading passage to determine the missing words in the paragraph below. Each missing word has a corresponding NUMBER. The 4-digit code for this station will be the NUMBER for each missing word, in the same order in which they appear in the paragraph. Then, record the clue LETTER on your answer sheet.

First, number ALL the paragraphs on your reading passage. Then, read each statement below and determine which paragraph NUMBER the statement can be found in Paragraph numbers MAY be used more than one time or not at all. Follow the directions below to reveal the 4-digit code and letter clue.

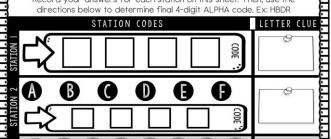
Read each statement below and determine if it is true or false. If the statement is true, color the coin on YOUR answer sheet that corresponds with that question. If the statement is false, cross out that coin value. When you are finished add the TOTAL of ALL TRUE coin values to reveal your letter clue. One digit of the code has been provided for you. If the total is 625, a 6 would go in the first box, the 2 in the second box and so on

4-digit lock for this station. You're going to have to use your critical thinking skills and do a tiny bit of math. Pay attention because the "clues" below are NOT in order. There is room on your answer sheet to do the math

Answer each multiple-choice question below. Then, count the number of times you used each letter answer (ABCD) to reveal your 4-digit code. Letters may be used more than once or not at all. If a letter option is not used, put a zero in that box on your answer sheet.

RECORDING SHEET

Record your answers for each station on this sheet. Then, use the





WHAT'S INCLUDED?

READING PASSAGE

5 STATIONS

TEACHER GUIDE

ANSWER KEY

STUDENT DIRECTIONS

TEXT MARKING OPTION

PROP SIGNS



Print the reading passage found on pages 5-6 for EACH (front and back).

Print the answer recording sheet on page 12 for each stuc group of students.

RECAP: Print pages 5, 6, and 12 for students.

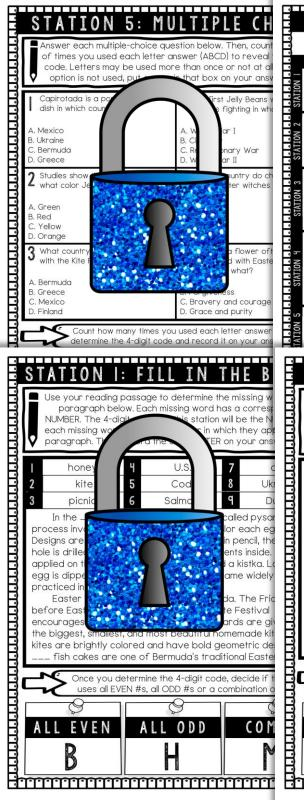
You have been assigned a top-secret mission of uti importance. A notorious thief has stolen precious gens from a prominent lady, and intelligence reports suggest that they are hidden in a heavily guarded secret vault. In the bustling city of Oakville, Lady Victoria was renowned for her extraordinary

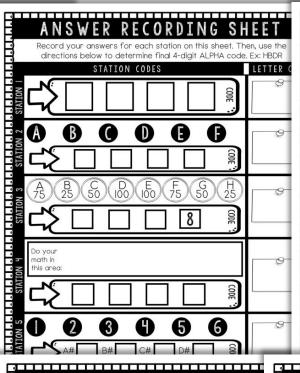
BLUE


The reading passage in this packet allows studen comprehension skills after reading the pass searching for evidence. Each station includes will reveal a letter clue

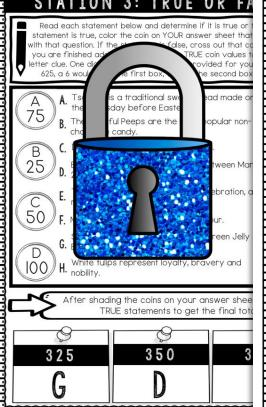
	OATU
READING PASSAGE	Students will use the reading passals station seeking answers and text ev
STATION I	Students will determine the missi paragraph to reveal a 4-digit
STATION 2	Students will number the paragraph the passage to determine where the found (paragraph number). After


5 STATIONS











STATIONS

THIS ACTIVITY

AVEDVITEV /

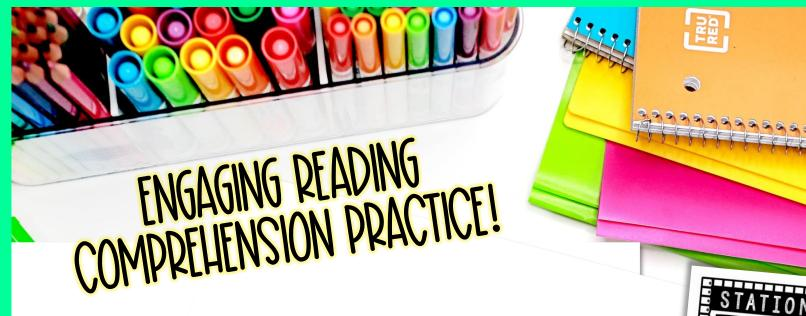
© Think Tank •

reading passage in this packet allows students to work on comprehension skills after reading the passage several times searching for evidence. Each station includes a 4-digit code that will reveal a letter clue.

	OVERVIEW
READING PASSAGE	Students will use the reading passage at EACH station seeking answers and text evidence.
STATION I	Students will determine the missing words in the paragraph to reveal a 4-digit code.
STATION 2	Students will number the paragraphs and browse the passage to determine where the answers can be found (paragraph number). After eliminating numbers, a 4-digit code will be revealed.
STATION 3	Students will read each statement and determine if it is true or false. They will then ADD all TRUE values to find the 4-digit code.
STATION 4	Students will do some basic math here, read the passage to find the answers and then determine the 4 digit code.
STATION 5	Students will answer 6 multiple choice questions which lead them to a 4 digit code based on the number of times they used each "ABCD" answer.
TEXT MARKING	OPTIONAL: A color code chart is included in case you want students to mark the text, citing evidence of where they found their answers. (This will increase completion time)

STUDENTS WILL
USE THE SAME
READING
PASSAGE AT
EACH STATION
SEEKING
ANSWERS AND
TEXT EVIDENCE.

HOW IT WORKS



- 1 Students work individually (or in pairs) and visit 5 stations, answer questions, decipher a 4-digit code at each station and grab a "letter" clue for the final alpha code.
- 2 Students will answer the questions (found directly in the passage) on their own recording sheet. Students will have to revisit their reading passage several times at EACH station skimming for answers.



BENEFITS

- STATIONS AND MOVEMENT
- CLOSE READING
- COMPREHENSION SKILLS
- SECRET CODES
- CITING EVIDENCE
- CRITICAL THINKING
- PRINT AND GO
- ACTIVE LEARNING
- CROSS-CURRICULAR
- HIGHLY ENGAGING
- NO LOCKS NEEDED
- NO SILLY ENVELOPES TO STUFF
- NO ODD SHAPES TO CUT OUT

Everything a teacher dreams of wrapped up into one FUN and engaging activity!

USE FOR:

