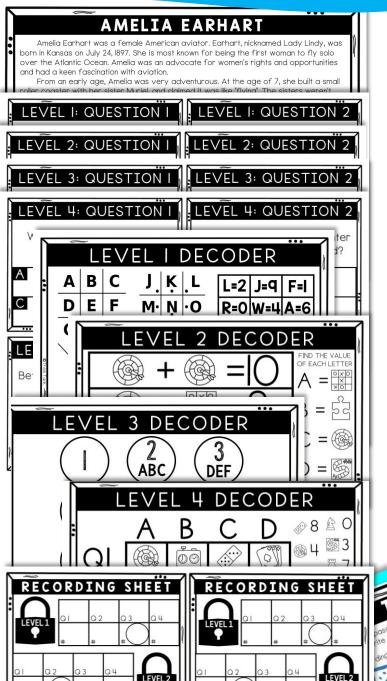


## WHAT'S INCLUDED?



READING PASSAGE **4 PUZZLE DECODERS 16 MULTIPLE CHOICE Q'S** TEACHER GUIDE ANSWER KEY STUDENT DIRECTIONS HINT CARDS



This one can be tricky! First answer the FOUR questions for that level. Then, using the "math" problems, determine what each correct letter holds as a value (number). Be sure to enter the answers in the SAME ORDER as you answer the questions. Ex:

LEVEL I DECODER

ABC J.K.L L=2 J=9 F=1

w/

R=0 W=4 A=6

Q=7 D=9 P=0

Hel Y=8 B=3

P Q R T=8 G=3 Z=5

M·N·O

DEF

GHI

LEVEL 2

HOW

to decode

(62)

(@)

+

LEVEL 2 DECODER

+ @ = O

8


Find the SHAPE that relates to your answer and determine the

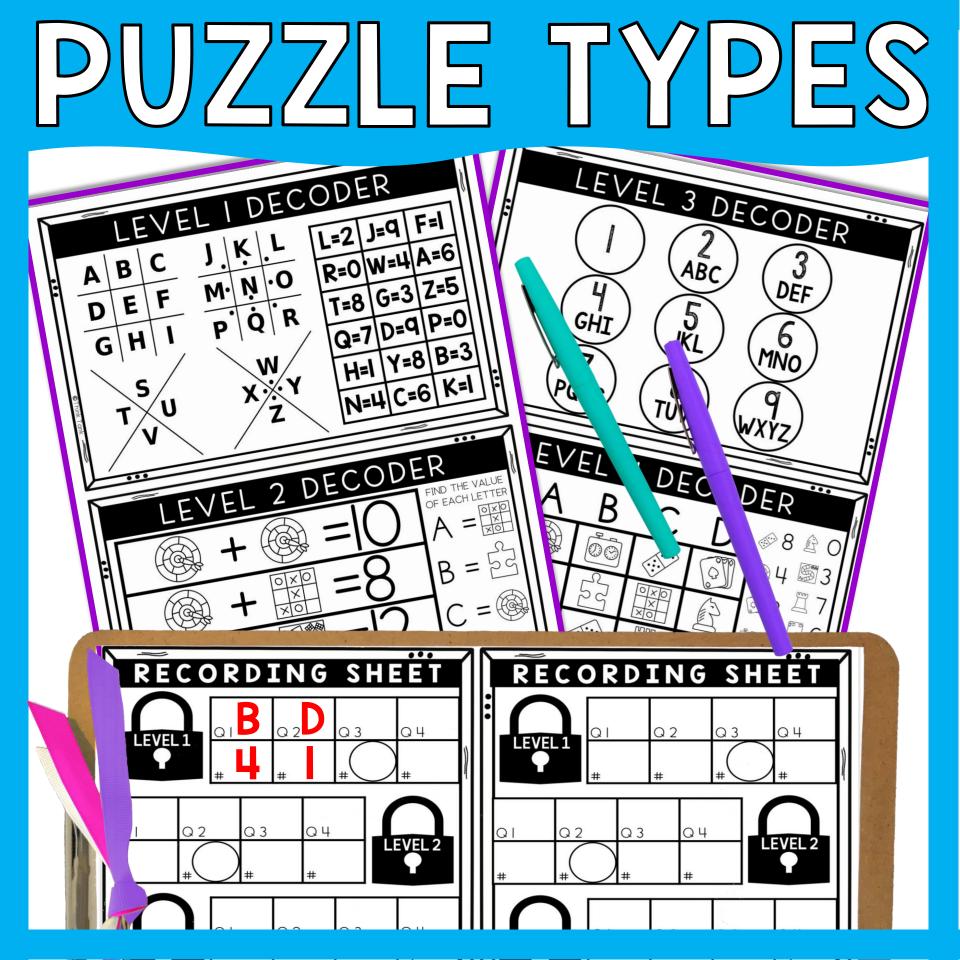
letter it represents. Example: L would be the letter L and I

would be the letter D. Next, use the chart to determine what

NUMBER the letter represents. D=9 and L=2.

## 6 QUESTIONS







## ENGAGING READING COMPREHENSION PRACTICE!



Students work individually (or in pairs) and visit 16 question cards.



Students will answer the questions found directly in the passage on their recording sheet.



Students will use that specific "decoder" to reveal a 4-digit code for each level.





ENRICLIMENT

