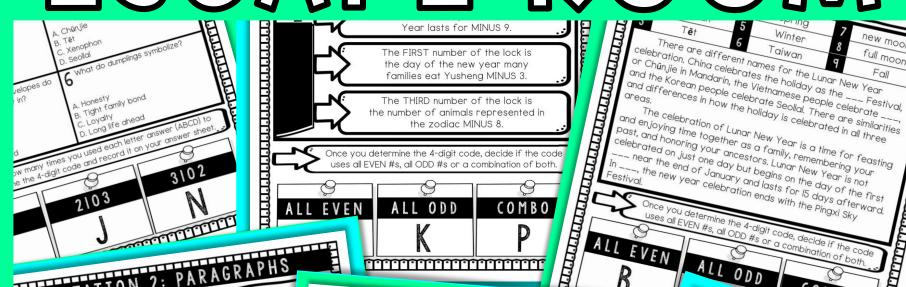
LUNAR Y



First, number ALL the paragraphs on your reading pass Then, read each statement below and determine which paragraph NUMBER the statement can be found in Para numbers MAY be used more than one time or not at all. the directions below to reveal the 4-digit code and lett

- Legends tell a story of a mythical creature named ate the village children.
- A common gift is a red envelope (called hongbao with money inside for children. B
 - In an effort to not wipe away good luck, cleaning done after dark.

Vietnamese families often celebrate with a 5-ft their ancestors.

Read each statement below and determine if it is true or false. If the statement is true, color the coin on YOUR answer sheet that corresponds with that question. If the statement is false, cross out that coin value. When you are finished add the TOTAL of ALL TRUE coin values to reveal your letter clue. One digit of the code has been provided for you. If the total is 625, a 6 would go in the first box, the 2 in the second box and so on.

75

25

- f A. Lunar New Year celebrations last for 3 days.
- The Chinese New Year dates back to the reign of Emperor Xi of the Han Dynasty.

100

F

- Families are asked to not wash or cut their hair on the first days of the Lunar New Year.


Lunar New Year is the celebration of the first new It is offen celebrated between late January and early fel the lunar calendar. The Lunar New Year is 1 Asia, especially in the East and So Korea and Taiwan

Winter

new moon

full moon

There are different nag celebrates the holiday as Vietnamese people celebil





STATION I: FILL IN THE BLANK

Use your reading passage to determine the missing words in the paragraph below. Each missing word has a corresponding NUMBER. The 4-digit code for this station will be the NUMBER for each missing word, in the same order in which they appear in the paragraph. Then, record the clue LETTER on your answer sheet.

STATION 2: PARAGRAPHS

First, number ALL the paragraphs on your reading passage.
Then, read each statement below and determine which
paragraph NUMBER the statement can be found in. Paragraph
numbers MAY be used more than one time or not at all. Follow
the directions below to reveal the 4-digit code and letter clue.

STATION 3: TRUE OR FALSE

Read each statement below and determine if it is true or false. If the statement is true, color the coin on YOUR answer sheet that corresponds with that question. If the statement is false, cross out that coin value. When you are finished add the TOTAL of ALL TRUE coin values to reveal your letter clue. One digit of the code has been provided for you. If the total is 625, a 6 would go in the first box, the 2 in the second box and so on.

STATION 4: COMBINATION

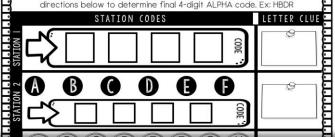
Use your reading passage to determine the combination to the 4-digit lock for this station. You're going to have to use your critical thinking skills and do a tiny bit of math. Pay attention because the "clues" below are NOT in order. There is room on your answer sheet to do the math.

STATION 5: MULTIPLE CHOICE

Answer each multiple-choice question below. Then, count the number of times you used each letter answer (ABCD) to reveal your 4-digit code. Letters may be used more than once or not at all. If a letter option is not used, put a zero in that box on your answer sheet.

ANSWER RECORDING SHEET

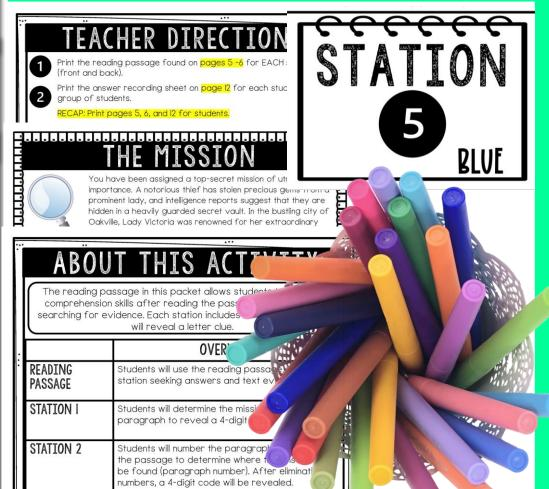
Record your answers for each station on this sheet. Then, use the directions below to determine final 4-digit ALPHA code. Ex: HBDR





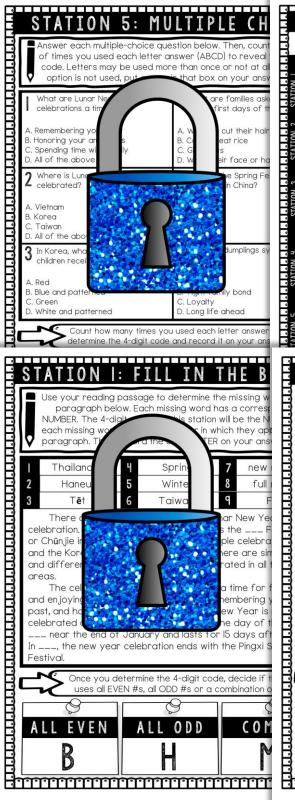
WHAT'S INCLUDED?

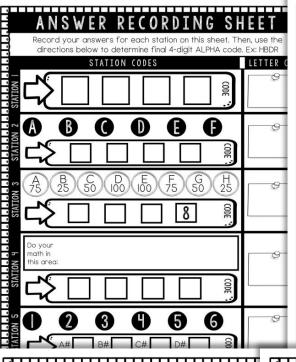
- READING PASSAGE
- 5 STATIONS
- TEACHER GUIDE
- ANSWER KEY
- STUDENT DIRECTIONS
- TEXT MARKING OPTION
- PROP SIGNS





Students will read each statement and deter


5 STATIONS











STATIONS

THIS ACTIVITY

AVEDVITEV /

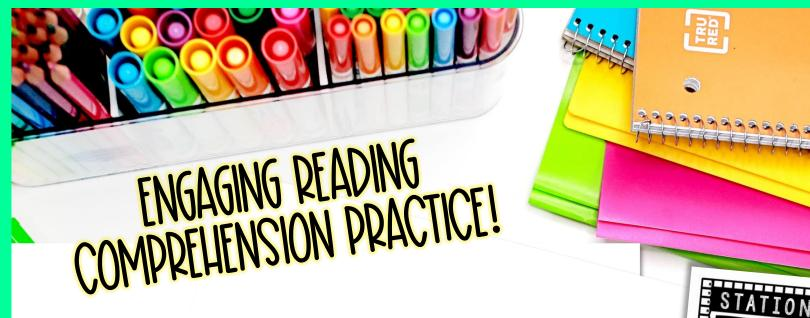
© Think Tank •

reading passage in this packet allows students to work on comprehension skills after reading the passage several times searching for evidence. Each station includes a 4-digit code that will reveal a letter clue.

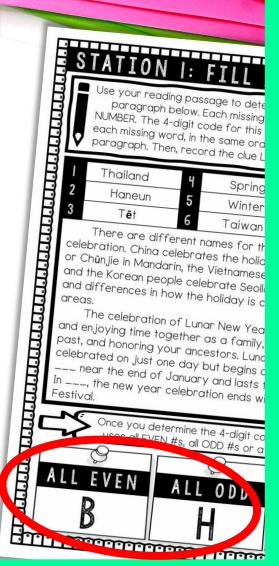
	OVERVIEW
READING PASSAGE	Students will use the reading passage at EACH station seeking answers and text evidence.
STATION I	Students will determine the missing words in the paragraph to reveal a 4-digit code.
STATION 2	Students will number the paragraphs and browse the passage to determine where the answers can be found (paragraph number). After eliminating numbers, a 4-digit code will be revealed.
STATION 3	Students will read each statement and determine if it is true or false. They will then ADD all TRUE values to find the 4-digit code.
STATION 4	Students will do some basic math here, read the passage to find the answers and then determine the 4 digit code.
STATION 5	Students will answer 6 multiple choice questions which lead them to a 4 digit code based on the number of times they used each "ABCD" answer.
TEXT MARKING	OPTIONAL: A color code chart is included in case you want students to mark the text, citing evidence of where they found their answers. (This will increase completion time)

STUDENTS WILL
USE THE SAME
READING
PASSAGE AT
EACH STATION
SEEKING
ANSWERS AND
TEXT EVIDENCE.

HOW IT WORKS



- 1 Students work individually (or in pairs) and visit 5 stations, answer questions, decipher a 4-digit code at each station and grab a "letter" clue for the final alpha code.
- 2 Students will answer the questions (found directly in the passage) on their own recording sheet. Students will have to revisit their reading passage several times at EACH station skimming for answers.



BENEFITS

- STATIONS AND MOVEMENT
- CLOSE READING
- COMPREHENSION SKILLS
- SECRET CODES
- CITING EVIDENCE
- CRITICAL THINKING
- PRINT AND GO
- ACTIVE LEARNING
- CROSS-CURRICULAR
- HIGHLY ENGAGING
- NO LOCKS NEEDED
- NO SILLY ENVELOPES TO STUFF
- NO ODD SHAPES TO CUT OUT

Everything a teacher dreams of wrapped up into one FUN and engaging activity!

USE FOR:

