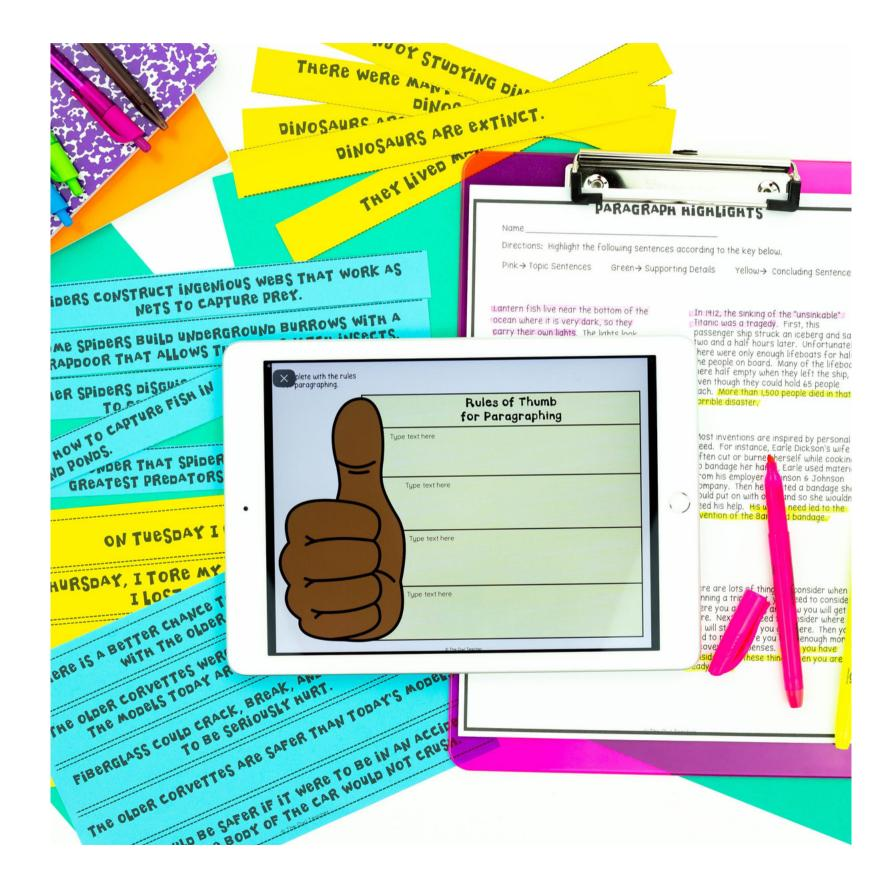
CONCEPTS COVERED



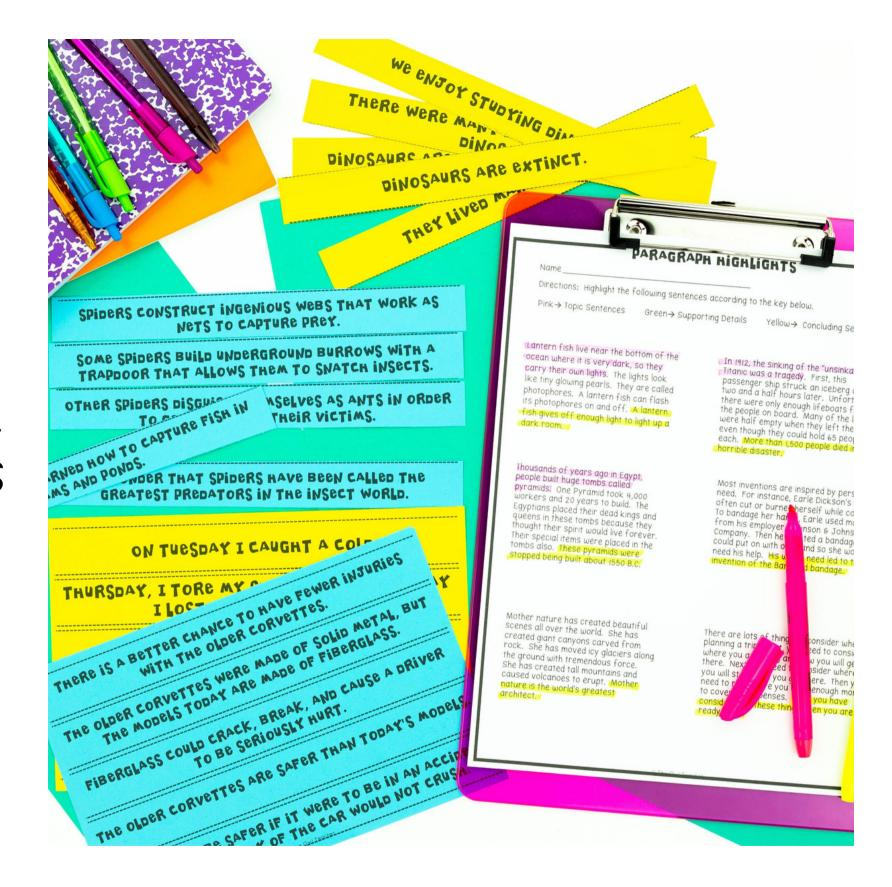
- PARTS OF A PARAGRAPH
- TOPIC SENTENCES, SUPPORTING DETAILS, & CONCLUDING SENTENCES
- MAIN IDEA OF A PARAGRAPH
- STRUCTURE & ORDERING OF A PARAGRAPH
- HOW TO WRITE A PARAGRAPH

GET STUDENTS EXCITED
ABOUT LEARNING

WHY USE THIS?

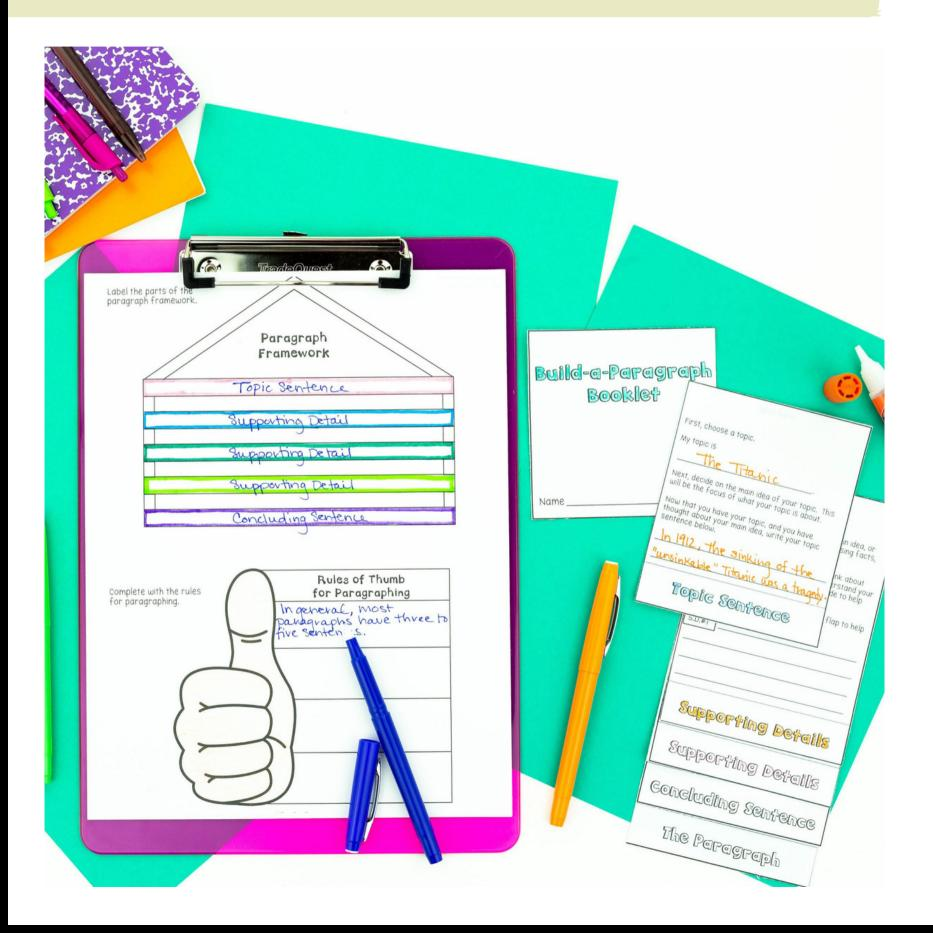
Lots of Benefits

- IT HELPS STUDENTS ORGANIZE THEIR IDEAS INTO COHERENT PARAGRAPHS
- IT OFFERS STRATEGIES & PARAGRAPH WRITING GRAPHIC ORGANIZERS FOR BRAINSTORMING & DEVELOPING IDEAS TO ASSIST STUDENTS IN EXPANDING THEIR WRITING EFFECTIVELY
- IT EMPHASIZES THE IMPORTANCE OF STAYING ON TOPIC AND PROVIDES TECHNIQUES FOR MAINTAINING PARAGRAPH UNITY
- OFFERS A VARIETY OF PARAGRAPH WRITING ACTIVITIES
 & ACTIVITIES TO PROVIDE STUDENTS WITH ADDITIONAL
 PRACTICE AND REINFORCEMENT OF WRITING A
 PARAGRAPH.



GET HIGH-QUALITY, ENGAGING RESOURCES

WHAT'S INCLUDED?



- ANCHOR CHARTS TO HELP STUDENTS UNDERSTAND THE STRUCTURE OF PARAGRAPHS AND THEIR "RULES" (INCLUDING STUDENT PAGES)
- PRACTICE PAGES FOR EXPLORING THE PARTS OF A PARAGRAPH
- PAGES TO PRACTICE IDENTIFYING THE TOPIC AND TOPIC SENTENCES OF A PARAGRAPH
- ACTIVITIES THAT EXPLORE SUPPORTING DETAILS
- SENTENCES THAT CAN BE ORDERED INTO A STRUCTURED PARAGRAPH
- GRAPHIC ORGANIZERS FOR CREATING A PARAGRAPH
- GUIDED PRACTICE "BUILD-A-PARAGRAPH" BOOKLET
- BUILD A PARAGRAPH SANDWICH
- PRINTABLE & DIGITAL VERSIONS

TAKE YOUR WEEKENDS BACK TO DO WHAT YOU LOVE

HOW IT WORKS

PICK AND CHOOSE FROM
THE ACTIVITIES WITHIN
THE RESOURCE TO HELP
YOUR STUDENTS BECOME
BETTER WRITERS!



SAVE TIME PLANNING WITH DETAILED ACTIVITIES

LOVED BY TEACHERS



"My students loved this resource!
They were engaged the whole time.
It was easy to prep and not much was required to add it to my lesson.
It is absolutely worth the purchase."

-Yolanda S



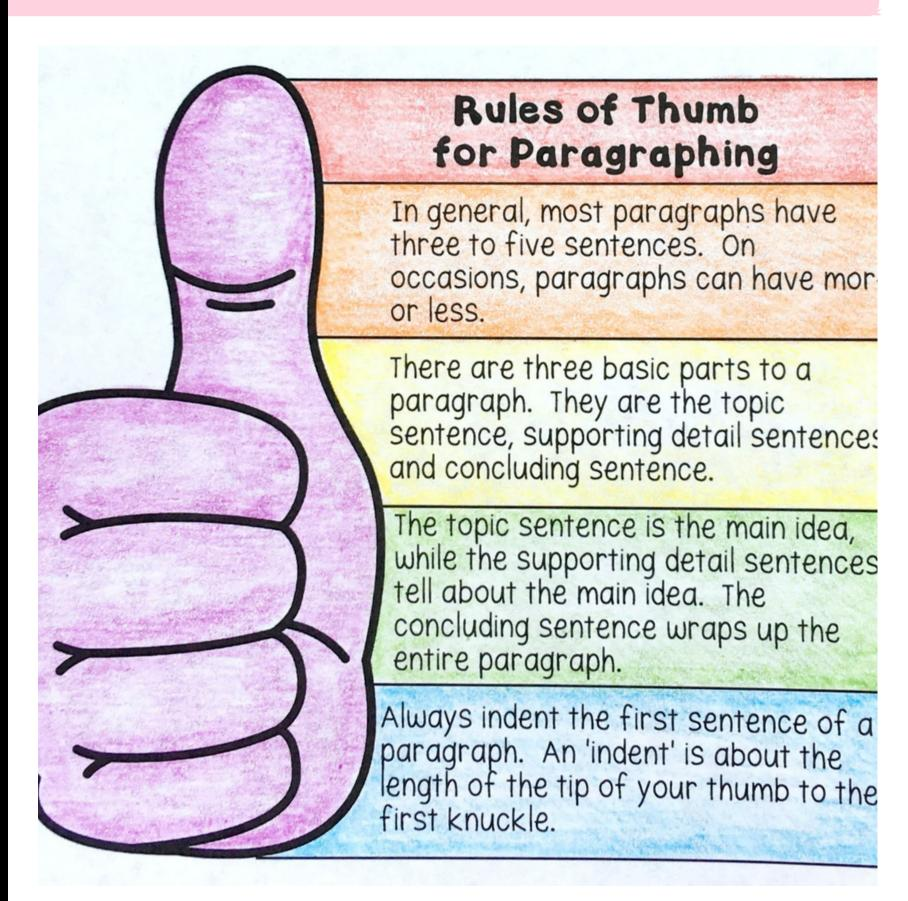
"I really appreciated the fun way Tammy used to get my students into writing a good paragraph. We started with the activity and identifying what goes into making a paragraph, which is like the thumb chart. Then we worked our way up to finding the topic sentence and details with conclusions in the mentor text examples she had, those I made had on promethean board and did by small group to save on printing. Finally, they could write their own slowly with boxes, to hamburger or sandwich fun. My ELLs, RSP, and reg. ed students all felt successful making a paragraph. NOW they make paragraphs using creative writing in them!"

—Laureen K

"LOVED THIS RESOURCE! I've always struggled to make it clear and understandable when teaching paragraphs but now I feel so much better about it all using this! Every kid in my class now writes paragraphs properly!"

-Yasmin E

ADDITIONAL INFO




THIS SCAFFOLDED WRITING PARAGRAPHS
RESOURCE IS THE PERFECT SOLUTION FOR ANY
UPPER ELEMENTARY TEACHER LOOKING TO
MAKE THE MOST OUT OF THEIR WRITING
BLOCK. WITH THESE READY-MADE MATERIALS
YOU'LL HAVE EVERYTHING YOU'LL NEED TO
REINFORCE ESSENTIAL CONCEPTS OF HOW TO
WRITE A PARAGRAPH FOR YOUR STUDENTS.
TRY IT TODAY AND START BUILDING ESSENTIAL
SKILLS IN A FUN AND CREATIVE WAY!

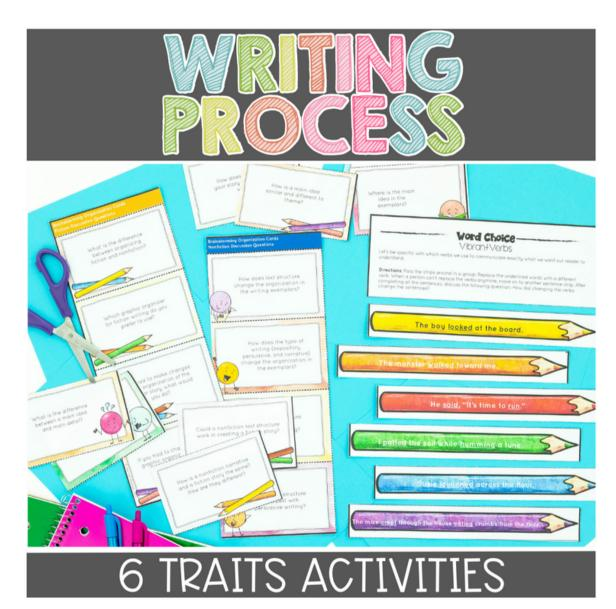
ADD THIS RESOURCE TO YOUR CART!

EXPLORE THESE RELATED ITEMS





SCIENCE WRITING TICKETS BUNDLE







T-SHIRT WRITING PROJECT

CLICK ON THE IMAGE TO CHECK THEM OUT!

Take BACK YOUR WEEKENDS without SACRIFICING high-quality RESOURCEST

