
## ENDING SOUNDS CLIP IT CARDS



## **HAPPY TEACHING!**

PREPARATION: Print these pages onto card, cut them to separate and laminate if you wish. Children look at the picture, say the word, then decide what the final sound is. They can add a small peg or paperclip to show their choice. Or just pop a small object on top.

The words are: bus, truck, ship, skateboard, sled, helicopter, boat/yacht, rocket, train, balloon, spaceship, taxi/cab.

You can download the **free** transportation BEGINNING SOUNDS CLIP IT CARDS **HERE**.

I hope your little ones enjoy this activity and wish you happy teaching and learning!




















Liz's Early Learning Spot









Liz's Early Learning Spot

Liz's Early Learning Spot

Liz's Early Learning Spot

Liz's Early Learning Spot

